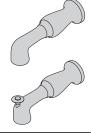


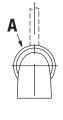
## 542TS, 542TSD

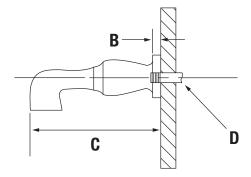
# Degas® Tub Spout Series Operation & Maintenance Manual



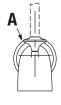
Model Numbers		Specifications
☐ 542TS	Degas Non-Diverter Tub Spout	8" diverter tub spout (542TS) and 8 1/8" non-diverter tub spout (542TSD) made from brass materials plated in standard polished chrome finish.
☐ 542TSD	Degas Diverter Tub Spout	standard polished chrome linish.
Modifications		Warranty
□ -ORB	Oil rubbed bronze	Limited Lifetime - to the original end purchaser in
□ -STN	Satin nickel finish	consumer installations. <b>5 Years</b> - for commercial installations.
Note: Append appropriate -suffix to model number.		Refer to www.symmons.com/warranty for complete warranty information.
Dimensions	S	

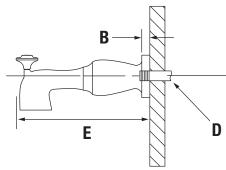
## 542TS











Measurements			
Α	Ø 2 1/2", 64 mm		
В	1/2", 13 mm		
С	8 1/8", 206 mm		
D	1/2"-14 NPT		
E	8", 203 mm		

Required for Installation			
Teflon Tape			

**Note:** Dimensions are subject to change without notice.



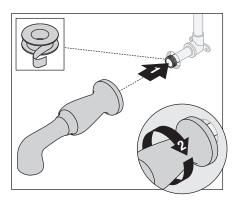
## 542TS, 542TSD

## Degas® Tub Spout Series

## **Operation & Maintenance Manual**

### Installation

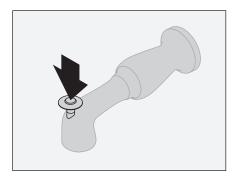
1) Install tub spout to stub out pipe. Turn clockwise to secure.



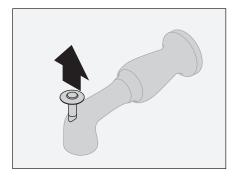
### **Diverter Control**

Note: 542TSD only.

1) Diverter lever in down position for tub spout operation.



2) Diverter lever in up position for shower operation.



## **Care and Cleaning**

1) Clean finished trim area with a soft cloth using mild soap and water or a non-abrasive cleaner and then quickly rinse with water.

MARNING: This product can expose you to chemicals including lead, which is known to the state of California to cause cancer, birth defects, or other reproductive harm. For more information, go to www.P65Warnings.ca.gov.