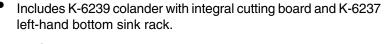


Riverby® Top-mount Kitchen Sink K-5871-3A2

Features

- 33-inch minimum base cabinet width.
- Single bowl.
- 9-inch depth.
- Three faucet holes.
- Bowl slopes 2 degrees toward drain to minimize water pooling.
- Offset drain increases workspace in the sink and storage space underneath.
- left-hand bottom sink rack.



Material

KOHLER® enameled cast iron.

Installation

Top-mount

Recommended Products/Accessories

K-9000 P-Trap

K-6237 Left-Bowl Sink Rack

K-6255 Right-Bowl Sink Rack

K-6377 Sponge Caddy

K-6378 Kitchen Brush Caddy

K-6379 Kitchen Squeegee

K-6382 Disinfecting Wipes Dispenser

K-6383 Soap Dispenser

K-8618 Paper Towel Holder

K-8619 Flexible Kitchen Mat

K-8624 Dish Scraper

K-8801 Sink Strainer

K-8799 Sink Strainer

Optional Products/Accessories

K-6194 Utility Rack With Soaking Cup

K-6246 Cutting Board

Included Components

Product consists of:

K-6239 Colander with Cutting Board

K-6237 Left-Bowl Sink Rack



Codes/Standards

ASME A112.19.1/CSA B45.2

KOHLER® Enameled Cast Iron Kitchen **Sink Lifetime Limited Warranty**

See website for detailed warranty information.

Available Colors/Finishes

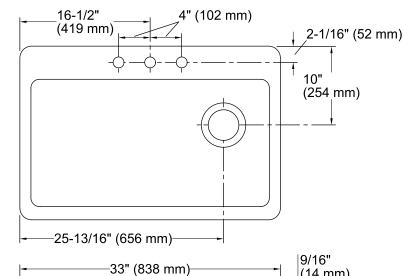
Color tiles intended for reference only.

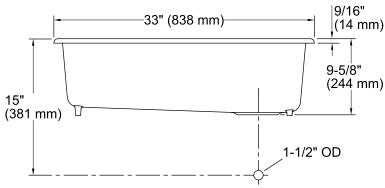
| Color | Code | Description |
|-------|------|--------------|
| | 0 | White |
| | FF | Sea Salt™ |
| | 96 | Biscuit |
| | 47 | Almond |
| | FD | Cane Sugar™ |
| | 95 | Ice™ Grey |
| | G9 | Sandbar |
| | K4 | Cashmere |
| | 20 | Suede |
| | KA | Black 'n Tan |
| | 7 | Black Black™ |

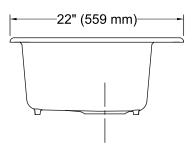




Riverby® Top-mount Kitchen Sink K-5871-3A2







Technical Information

All product dimensions are nominal.

Bowl configuration: Single
Installation: Top-mount
Min. base cabinet 33" (838 mm)

width:

Bowl area (Only): Length: 30-1/4" (768 mm)

Width: 15-13/16" (402 mm) Water depth: 9" (229 mm)

Number of deck holes: 3

Faucet hole(s): 1-3/8" (35 mm)
Drain hole: 3-7/8" (98 mm)

Template: 1166727-7, required, included

Notes

Install this product according to the installation instructions.

NOTICE: Countertop manufacturer or cutter must use the cut-out template provided with the product, or a current one provided by Kohler Co. (call 1-800-4-KOHLER). Kohler Co. is not responsible for cutout errors when the incorrect cut-out template is used.

