KOHLER_®

Features

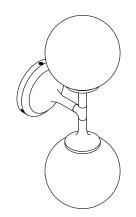
- Globular glass shades extend from rods with flared metal detail in elegant transitional designs suited for any room.
- Coordinates with faucets in the Bellera collection.
- Requires two bulbs with candelabra (E12) base; T10 bulb recommended (sold separately).
- Suitable for damp locations, per UL 1598.

Material

- Premium metal and glass construction.
- Manufactured with quality materials and complemented with a meticulous finishing process.
- Durable finishes engineered to last and designed to coordinate with KOHLER faucet finishes.

Installation

Installation hardware included.



Codes/Standards UL 1598 CSA C22.2 No. 250

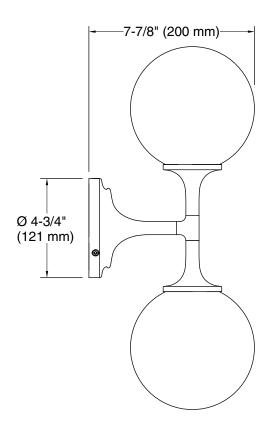
KOHLER[®] Indoor Lighting Fixtures Limited Warranty

See website for detailed warranty information.

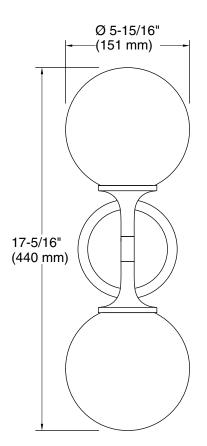


Bellera™ 17" two-light sconce K-31762-SC02





Bellera™ 17" two-light sconce K-31762-SC02



Required Electrical Service

One circuit required.

120 V, 60 Hz

Technical Information

All product dimensions are nominal.	
Material:	Steel, Aluminum, Zinc, Glass
Number of Lights:	2
Lighting Type:	Socket-based
Socket Type:	E-12 Candelabra
Number of Shades:	2
Shade Type:	Glass - clear

