



#### **Features**


- Uniquely shaped glass shades intersect with decorative metal rings and rods in equestrian-inspired designs.
- A great piece for almost any space master bathroom, guest bathroom, hallway, or bedside.
- Requires two bulbs with candelabra (E12) base; type B bulb recommended (sold separately).
- Suitable for damp locations, per UL 1598.

### Material

- Manufactured with quality materials and complemented with a meticulous finishing process.
- Durable finishes engineered to last and designed to coordinate with KOHLER faucet finishes.

#### Installation

Installation hardware included.



## Codes/Standards

UL 1598 CSA C22.2 No. 250

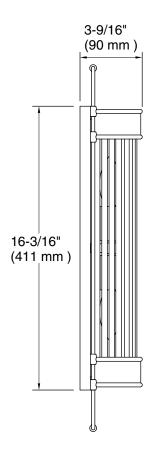
## **KOHLER® Indoor Lighting Fixtures Limited Warranty**

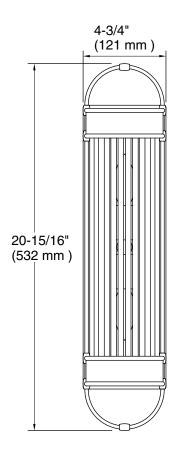
See website for detailed warranty information.











# **Required Electrical Service**

One circuit required.

120 V, 60 Hz

## **Technical Information**

All product dimensions are nominal.

Material: Steel, Brass, Glass

Number of Lights: 2

Lighting Type: Socket-based
Socket Type: E-12 Candelabra

Number of Shades: 16

Shade Type: Glass - clear