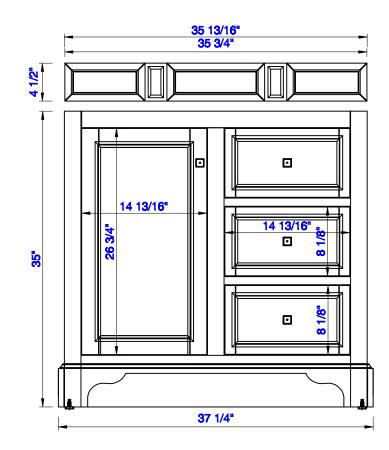
825-V36-BNM 825-V36-BW 825-V36-SL JAMES MARTIN



VANITIES

De Soto 36" Single Vanity

Diagrams with Dimensions page 01 of 03



NOTE ONE: Countertops are not shown in these diagrams. (Cabinet Only)

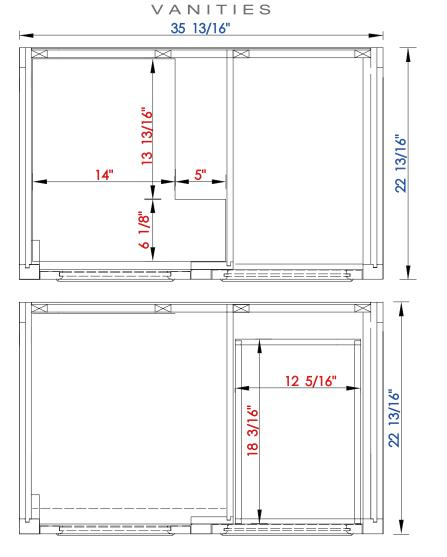
825-V36-BNM 825-V36-BW 825-V36-SL







Diagrams with Dimensions page 02 of 03



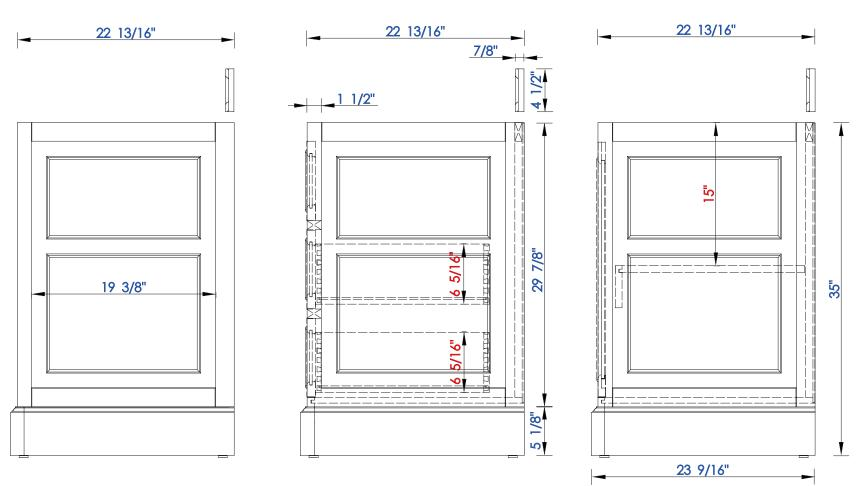
NOTE ONE: Countertops are not shown in these diagrams. (Cabinet Only) NOTE TWO: Internal Shelves(Shown) are designed to align with sinks in James Martin's Optional Countertops. Customer's own countertops and sink may align differently, and modification may be required. Please consult our website for Countertop Diagrams: www.jamesmartinvanities.com

825-V36-BNM 825-V36-BW 825-V36-SL JAMES MARTIN

VANITIES

De Soto 36" Single Vanity

Diagrams with Dimensions page 03 of 03



NOTE ONE: Countertops are not shown in these diagrams. (Cabinet Only)

914 mm

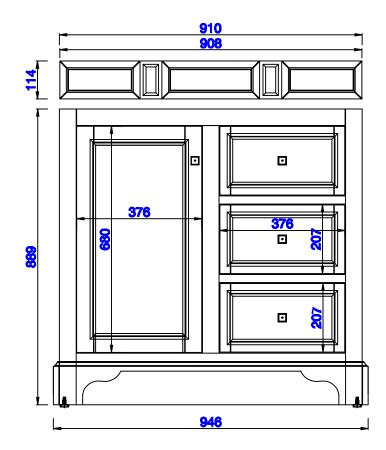
825-V36-BNM 825-V36-BW 825-V36-SL JAMES MARTIN



VANITIES

De Soto 914mm Single Vanity

Diagrams with Dimensions page 01 of 03



NOTE ONE: Countertops are not shown in these diagrams. (Cabinet Only)

914 mm

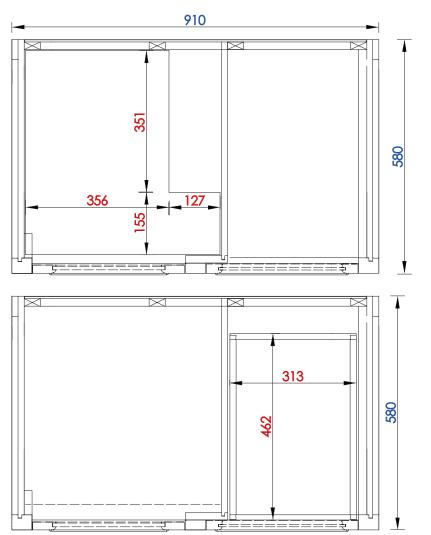
825-V36-BNM 825-V36-BW 825-V36-SL JAMES MARTIN



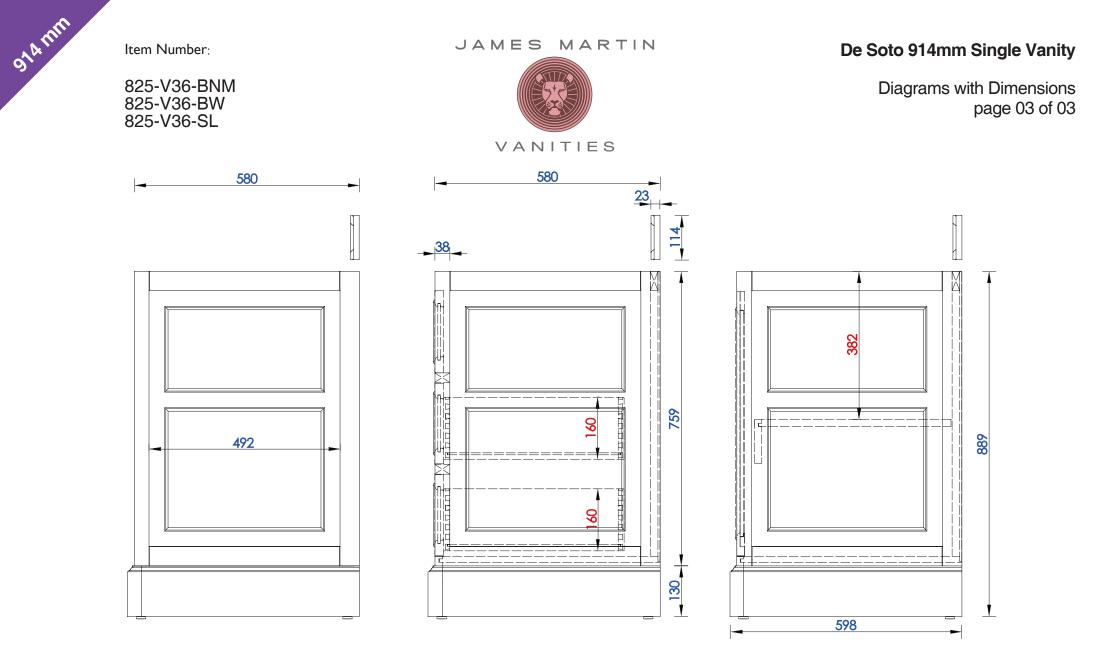
VANITIES



Diagrams with Dimensions page 02 of 03



NOTE ONE: Countertops are not shown in these diagrams. (Cabinet Only)



NOTE ONE: Countertops are not shown in these diagrams. (Cabinet Only)