

G-7270-C15S







Information

- 1/2" pressure balance valve with diverter and trim
- 9" showerhead with 12" wall-mounted shower arm
- Showerhead features no-clog, easy-clean spray nozzles
- 8" matching Finezza collection tub spout
- Optional extension kit
- Showerhead flow rate ≤ 1.8 max gpm
- ADA
- CALGreen





Information

- Includes spout ring
- 1/2" NPT male thread inlet

Vintage

Brushed BrassBrushed Brass

- Tub spout flow rate ~ 12.4 gpm @60 psi
 Matches Finezza UNO and Finezza DUE Collections

Architectural

White

Finishes







Product Features

- Includes spout ring
- 1/2" NPT female thread inlet
- Matches Finezza UNO and Finezza DUE Collections
- Tub spout flow rate ~ 12.4 gpm
 @60 psi

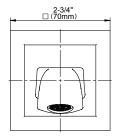
Available Finishes

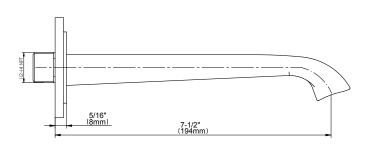
- Polished Chrome G-6865-PC
- Brushed Nickel
 G-6865-BNi
- Polished Nickel
 G-6865-PN
- Olive Bronze G-6865-OB
- Unfinished Brass*
 G-6865-UB*
- Gold*
 G-6865-AU*
- Brushed Gold*G-6865-BAU*

Warranty

Limited lifetime warranty

For complete warranty information go to https://www.graff-faucets.com/en/info/faqs





^{*} Special order finish- call for availability





Information

- Anti-scald protection
- 1/2" universal inlets/outlets with male threads
- Built-in service stops
- Push-button diverter
- For use with tub & shower configuration
- Supplied with protective plastic guard

Finishes









Architectural White





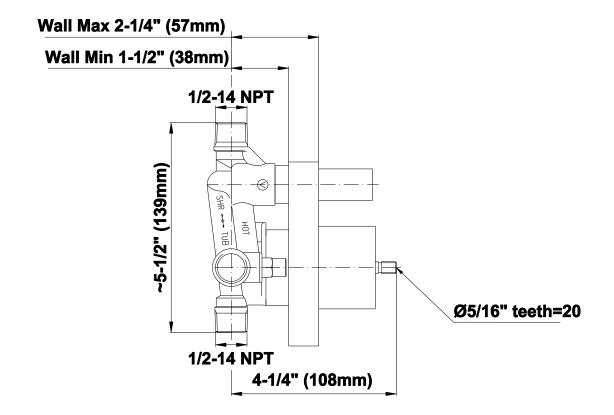
Product Features

- Anti-scald protection
- 1/2" universal inlets/outlets with male threads
- Built-in service stops
- Push-button diverter
- For use with tub & shower configuration
- Supplied with protective plastic guard

Warranty


• Limited lifetime warranty

For complete warranty information go to www.graff-faucets.com/en-nam/warranty





G-7085-C15S-T



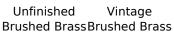
Information

- Single metal handle and decorative trim plate
- Includes push-button diverter
- Use with G-7055 Pressure Balancing rough valve

Finishes



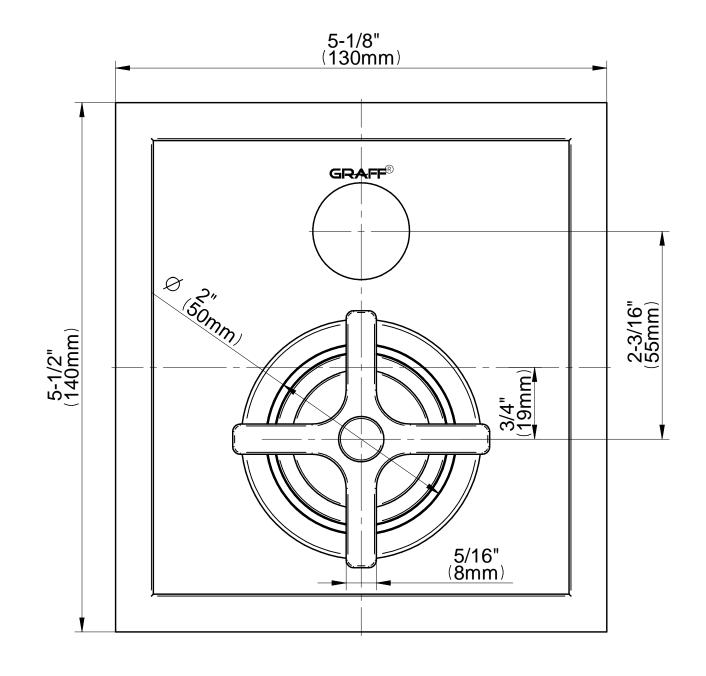


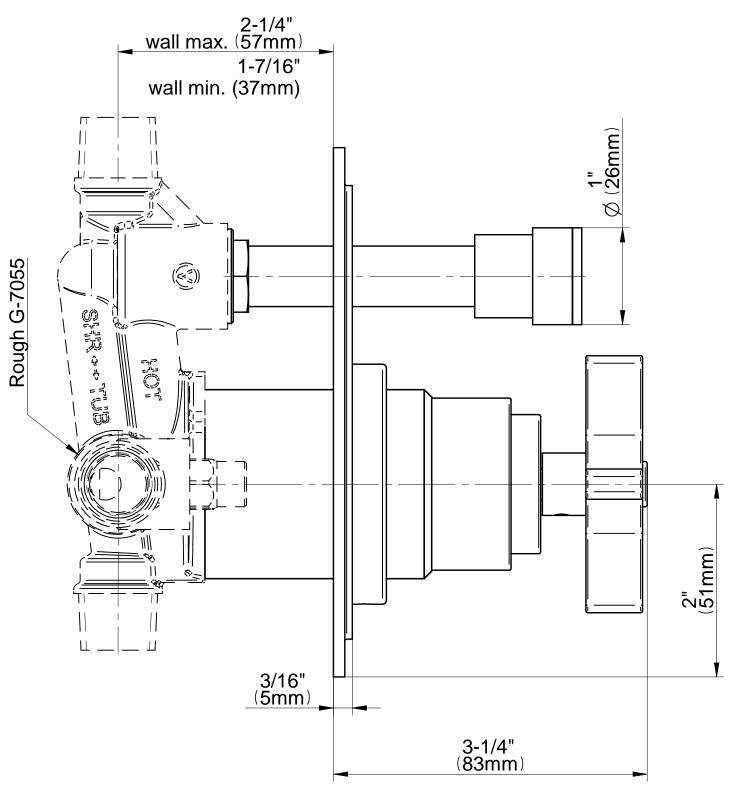




Architectural White

G-7085-C15S-T FINEZZA UNO Series







G-8406





Information

- 126 no-clog, easy-clean rubber spray nozzles
- Recommended use with ceiling shower arm
- Recommended for use at no more than 10 degrees tilt

Architectural

White

- Showerhead flow rate ≤ 1.8 max gpm
- CALGreen

Finishes

Unfinished

Vintage

Brushed BrassBrushed Brass







3-7/16" (87mm)

Product Features

- Sunflower shape
- 126 no-clog, easy-clean rubber spray nozzles
- Showerhead flow rate < 1.8 max gpm

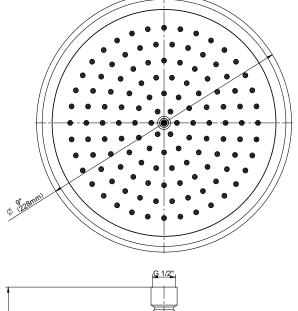
Available Finishes

- Polished Chrome G-8406-PC
- Brushed Nickel G-8406-BNi
- Polished Nickel G-8406-PN
- Unfinished Brass*G-8406-UB*
- Olive Bronze
 G-8406-OB*
- Gold*
 G-8406-AU*

Warranty

Brushed Gold*G-8406-BAU*

Code Compliance • CALGreen



Limited lifetime warranty

For complete warranty information go to www.graff-designs.com/en-nam/warranty

^{*} Special order finish- call for availability





Information

- Includes arm and solid flange
- 1/2" NPT male thread inlet

Vintage

Brushed BrassBrushed Brass

• For use with all showerheads (especially G-8406)

Architectural

White

Finishes

Unfinished



12" Shower Arm





Product Features

- Includes arm and solid flange
- 1/2" NPT male thread inlet

Available Finishes

- Polished Chrome G-8513-PC
- Brushed Nickel G-8513-BNi
- Polished Nickel G-8513-PN
- Olive Bronze™ G-8513-OB

Optional Accessories

 For use with all showerheads especially G-8406-**

Warranty

Limited lifetime warranty

For complete warranty information go to: www.graff-faucets.com/en/info/faqs

